

# Asia Pacific Aviation Responding to Challenges





## Overview

- Asia Pacific aviation
- Safety trends
- Current business conditions
- Future growth drivers
- Infrastructure needs

## Aviation: moving the world

- Air travel delivers global mobility
- 3.2 billion passengers
  - 9 million people flying per day
- Carries 35% by value of global trade
  - Goods worth US\$ 6.4 trillion
- Wider social and economic benefits
- Committed to sustainable growth
- Outstanding safety record





Source: ICAO, ATAG

## Unprecedented tragedies

- Every loss brings human suffering
- Even though, flying is extraordinarily safe, and getting safer still
- Industry is delivering continuous improvements in aviation safety performance
- Despite heightened anxieties, public confidence about air travel remains positive





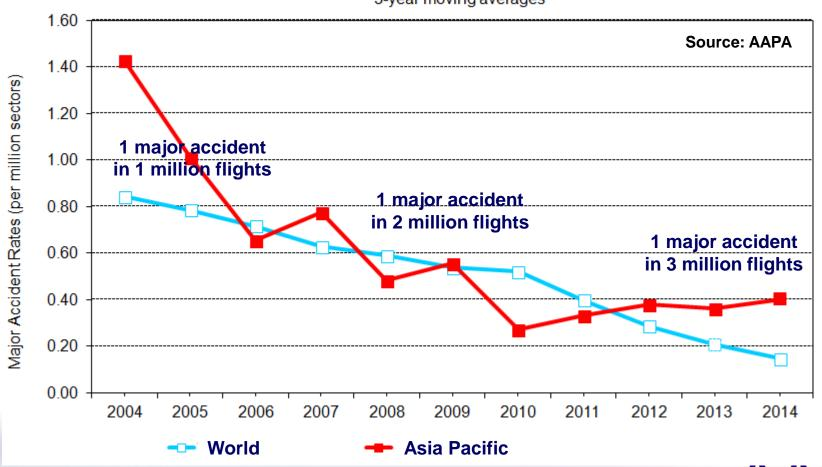


## **Safety Performance Trends**



#### Western-built Jet Aircraft Major Accident Rates

by Operator Region 2004 - 2014 3-year moving averages





## **Safety**



- Airlines operate in a complex and challenging business environment
- Asian airlines are listed among some of the world's leading safe airlines
- Safety requires long term investment and commitment in resources by all stakeholders
- Greater focus on effective regulatory oversight aligned with agreed ICAO standards
- Enhanced safety performance relies on transparency, collaboration and cooperation between regulators and industry

Keeping air travel safe, secure and convenient

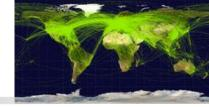


#### **Asia Pacific**

- Diverse geographic region
- Home to more than 4 billion people
  - 57% of the world's population
- Dynamic economies generate 31% of global GDP
- Wide range of income levels, rapidly growing middle class
- Aviation widely recognised as a key contributor to economic and social development
- Political diversity remains challenging: need for multilateral cooperation

ASSOCIATION OF ASIA PACIFIC AIRLINE

#### **Asia Pacific Aviation**



**US\$173** billion revenue

**US\$2** billion net profit

1,078 million passengers

767 million domestic

311 million international

17 million tonnes of cargo

6,268 aircraft

Asia Pacific carriers overall market share:

31% of global passenger traffic

40% of global cargo traffic

AAPA

ASSOCIATION OF ASIA PACIFIC AIRLINES

Data: Financials: 2013 Estimates, Traffic & Fleet: 2014 Estimates

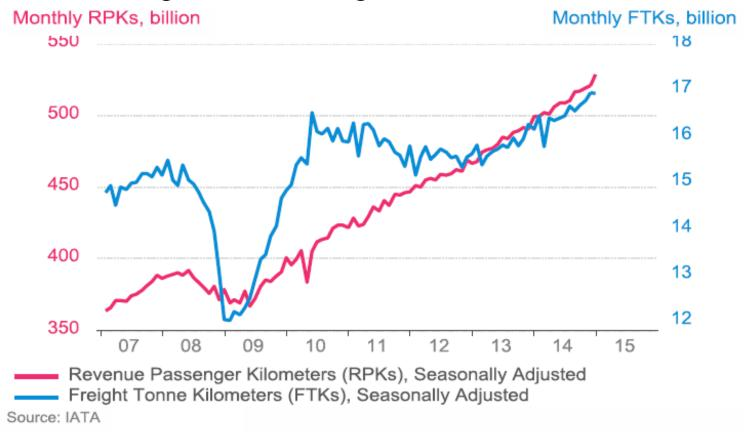


## **Current Business Conditions**

#### Global passenger and cargo traffic



#### Total Passenger and Air Freight Volumes



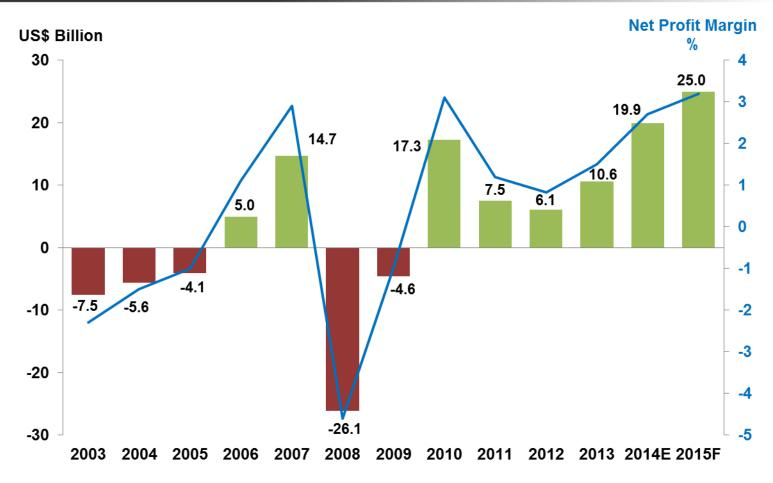
- Solid growth in passenger demand
- Modest revival in cargo markets



## Global airline industry profitability



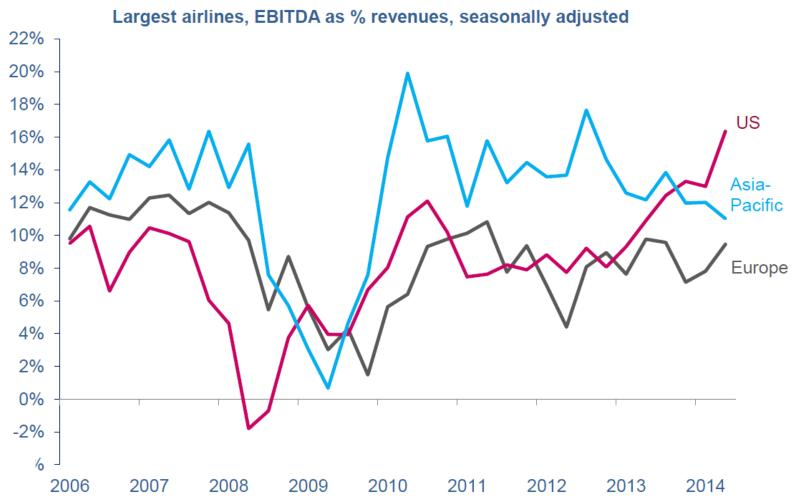
ASSOCIATION OF ASIA PACIFIC AIRLINES



Net margins of just 2.7% in 2014, on industry revenue of US\$789 billion △

#### Airline profitability trends by region



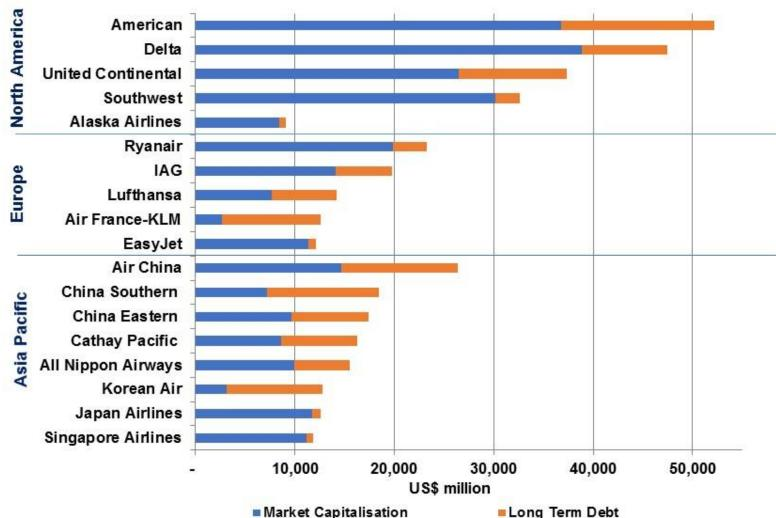


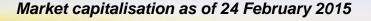
US carriers reporting higher profits



### Selected enterprise values by region









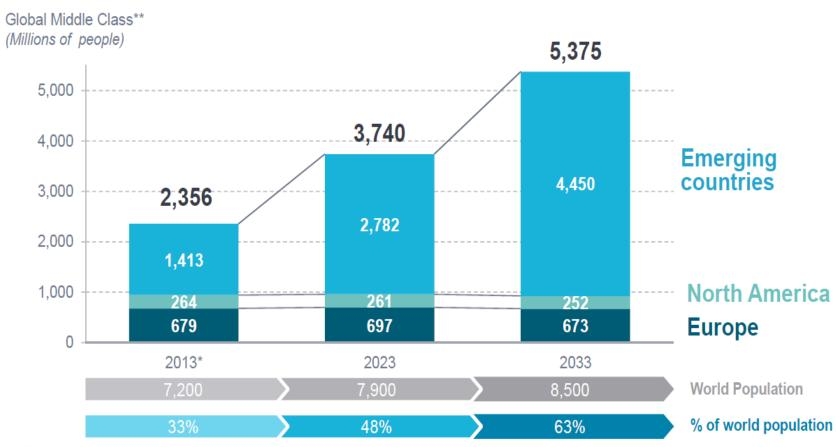
Source: AAPA Estimates



# **Future Growth**



#### **Emerging economies drive growing middle class**



Source: Kharas and Gertz, Airbus

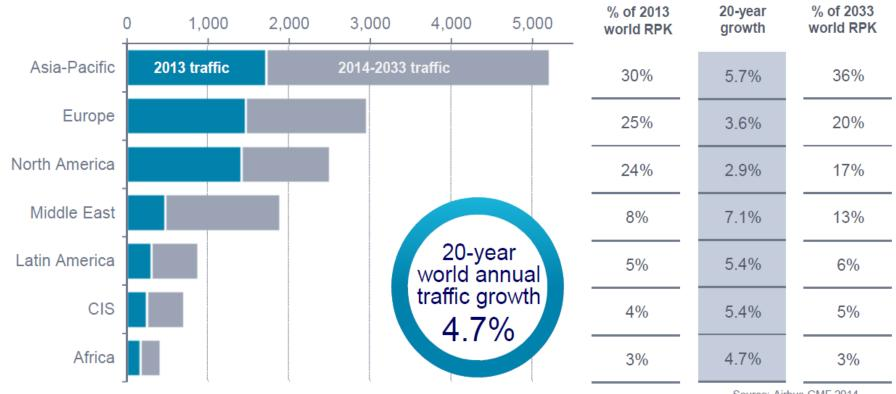
\* EOY 2013



<sup>\*\*</sup> Households with daily expenditures between \$10 and \$100 per person (at PPP)

#### Asia Pacific traffic leading global markets

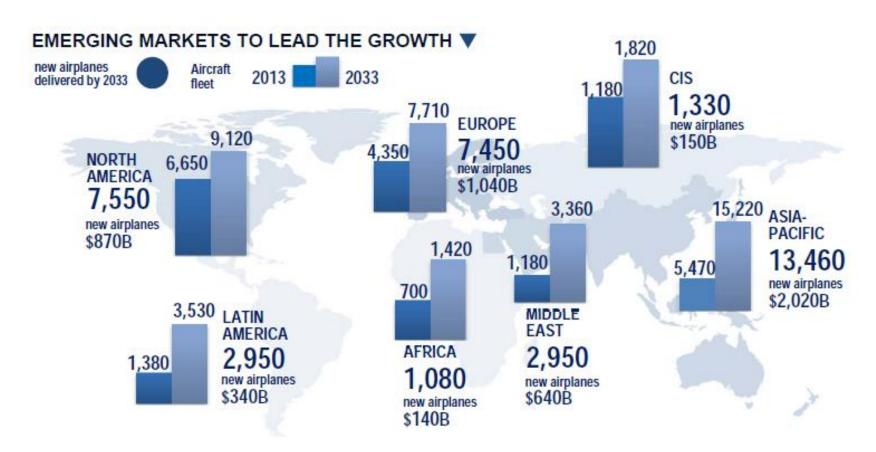
RPK traffic by airline domicile (billions)



Source: Airbus GMF 2014



## Future fleet growth projections



Global total: 36,770 new deliveries, valued at US\$5,200 billion

Source: Boeing CMO 2014 - 2033



#### Infrastructure



- Aviation infrastructure must keep pace with rapid traffic growth
- Chronic congestion and delays already evident in some areas
- Greater focus on operating efficiency, productivity and cost-effectiveness
- Government responsibility to coordinate planning and long term investment required
- **Industry ready to play its part**

Infrastructure is critically important



## **Closing Thoughts**

- Aviation is at the heart of global economic development
- Flying is extraordinarily safe, but requires effective regulatory oversight
- Highly competitive market environment
- Asian airlines pressing ahead with both customer service and business model innovation
- Overall prospects for long term growth remain bright but infrastructure planning is a shared challenge

Shared confidence and optimism about the future







#### www.aapairlines.org

Association of Asia Pacific Airlines Level 27-1, Menara Prestige 1 Jalan Pinang 50450 Kuala Lumpur

Tel: +60 3 2162 1888

**MALAYSIA** 

Fax: +60 3 2162 6888

